
# **Product Description**



HUAWEI E1550 HSDPA USB Stick V100R001

Issue 02

**Date** 2009-03-19



Huawei Technologies Co., Ltd. provides customers with comprehensive technical support and service. Please feel free to contact our local office or company headquarters.

### Huawei Technologies Co., Ltd.

Address: Huawei Industrial Base

Bantian, Longgang Shenzhen 518129

People's Republic of China

Website: http://www.huawei.com

Email: support@huawei.com

#### Copyright © Huawei Technologies Co., Ltd. 2009. All rights reserved.

No part of this document may be reproduced or transmitted in any form or by any means without prior written consent of Huawei Technologies Co., Ltd.

#### **Trademarks and Permissions**



HUAWEI and other Huawei trademarks are trademarks of Huawei Technologies Co., Ltd.

All other trademarks and trade names mentioned in this document are the property of their respective holders.

#### **Notice**

The information in this document is subject to change without notice. Every effort has been made in the preparation of this document to ensure accuracy of the contents, but all statements, information, and recommendations in this document do not constitute the warranty of any kind, express or implied.



# **About This Document**

# **Summary**

This document provides information about the major functions, supported services, system architecture, and technical references of HUAWEI E1550 HSDPA USB Stick (hereinafter referred to as the E1550).

The following table lists the contents of this document.

Chapter	Describes
1 Overview	The supported network modes, basic services and functions, and the appearance of the E1550.
2 Features	The supported features and technical specifications of the E1550.
3 Services and Applications	The services and applications of the E1550.
4 System Architecture	The architecture of the E1550.
5 Technical Reference	The technical references of the E1550.
6 Packing List	The items contained in the package of the E1550.
A Acronyms and Abbreviations	The acronyms and abbreviations mentioned in this document.



# **History**

Issue	Details	Date	Author	Approved by
01	Initial draft completed.	2009-02-01	Yi mingang 41671	He jinjun 42931
02	The lanyard becomes an optional accessory.	2009-03-19	Yi mingang 41671	He jinjun 42931



# **Contents**

1 Overview	6
2 Features	8
2.1 Features	
2.2 Technical Specifications	
2.2.1 Hardware	8
2.2.2 Dashboard	10
3 Services and Applications	12
3.1 Packet Data Service	
3.2 SMS	12
3.3 Voice Service	12
4 System Architecture	14
4.1 System Architecture	14
4.2 Functional Modules	15
5 Technical Reference	17
5.1 Layer 1 Specifications (Physical)	17
5.2 Layer 2 Specifications (MAC/RLC)	17
5.3 Layer 3 Specifications (RRC)	17
5.4 Layer 3 NAS/Core Network (MM/CM)	17
5.5 GSM Protocol Specifications	18
5.6 GPRS Protocol Specifications	18
5.7 General Specifications	18
5.8 Performance/Test Specifications	19
5.9 SIM Specifications	19
6 Packing List	20
A Acronyms and Abbreviations	21



# 1 Overview

HUAWEI E1550 HSDPA USB Stick (hereinafter referred to as the E1550) is a high-speed downlink packet access (HSDPA) universal serial bus (USB) stick. It is a multi-mode wireless terminal.

The E1550 supports the following standards:

- High-Speed Downlink Packet Access (HSDPA)
- Universal Mobile Telecommunications System (UMTS)
- Enhanced Data Rates for GSM Evolution (EDGE)
- General Packet Radio Service (GPRS)
- Global System for Mobile communications (GSM)

The E1550 provides the following services:

- HSDPA/UMTS packet data service
- EDGE/GPRS packet data service
- WCDMA/GSM Short Message Service (SMS)
- WCDMA/GSM voice service

You can connect the E1550 with the USB interface of a PC.

In the service area of the HSDPA/UMTS/EDGE/GPRS/GSM network, you can browse the Internet, send/receive messages/emails and voice service without wire connections. The E1550 is fast, reliable, and easy to operate. Thus, mobile users can enjoy many new features and services with the E1550. These features and services can enable a large number of users to use the E1550 and increase the Average Revenue Per User (ARPU) of operators substantially.



Figure 1-1 shows the profile of the E1550.

Figure 1-1 E1550 profile



### $\square$ NOTE

This is a sketch for E1550. The actual product may differ.



# **2** Features

#### 2.1 Features

The E1550 supports the following features:

- HSDPA/UMTS 2100 MHz and EDGE/GPRS/GSM 1900/1800/900/850 MHz
- HSDPA equalizer
- Receive diversity (optional)
- HSDPA data service of up to 3.6 Mbit/s
- UMTS PS domain data service of up to 384 kbit/s
- EDGE packet data service of up to 236.8 kbit/s
- GPRS packet data service of up to 85.6 kbit/s
- Circuit Switched (CS) domain data service based on UMTS and GSM
- SMS based on CS/Packet Switched (PS) domain of GSM and WCDMA
- WCDMA/GSM voice service
- Plug and Play (PnP)
- Unstructured Supplementary Service Data (USSD)
- EAP-SIM, EAP-AKA
- Network Driver Interface Specification (NDIS)/Modem driver
- Personal Computer/Smart Card (PC/SC) driver
- Standard USB interface (Type A)
- Micro Secure Digital Memory (Micro SD) Card
- Windows 2000/ XP/ Vista and Mac OS

# 2.2 Technical Specifications

#### 2.2.1 Hardware

Table 2-1 lists the hardware specifications.



Table 2-1 Hardware specifications

Item	Specifications		
Technical	WCDMA/HSDPA R5		
standard	GSM/GPRS/EDGE R99		
Operating	HSDPA/UMTS 2100 MHz:		
frequency	• Uplink: 1920–1980 MHz		
	• Downlink: 2110–2170 MHz		
	EDGE/GPRS/GSM 1900 MHz:		
	• Uplink: 1850–1910 MHz		
	• Downlink: 1930–1990 MHz		
	EDGE/GPRS/GSM 1800 MHz:		
	• Uplink: 1710–1785 MHz		
	• Downlink: 1805–1880 MHz		
	EDGE/GPRS/GSM 900 MHz:		
	Uplink: 880–915 MHz     Douglink: 935, 960 MHz		
	Downlink: 925–960 MHz  EDGE/GRES/GSM SEGMUE		
	EDGE/GPRS/GSM 850MHz  ● Uplink: 824–849 MHz		
	Downlink: 869–894 MHz		
External interfaces USB interface: supporting USB 2.0 high speed			
	Standard Micro SD card interface		
	SIM/USIM card: standard 6-pin SIM card interface		
Maximum	HSDPA/UMTS 2100 MHz: +24 dBm (Power Class 3)		
transmitter power	GSM/GPRS 850/900 MHz: +33 dBm (Power Class 4)		
	GSM/GPRS 1800 MHz/1900 MHz: +30 dBm (Power Class 1)		
	EDGE 850/900MHz: +27 dBm (Power Class E2)		
	EDGE 1800MHz/1900MHz: +26 dBm (Power Class E2)		
Static receiver sensitivity	HSDPA/UMTS 2100 MHz: compliant with 3GPP TS 25.101 (R6)		
	EDGE/GPRS/GSM 850/900/1800/1900 MHz: compliant with 3GPP TS 05.05 (R99)		
Whole-system consumption	≤2.5W		
Power supply	5V/500mA		
LED	Indicates the status of the E1550		
Dimensions (D × W × H)	87.5 mm×26 mm×11 mm		



Item	Specifications
Weight	<40g
Temperature	Operating: −10°C to +45°C
	• Storage: –20°C to +70°C
Humidity	5% to 95%
Notes: 3GPP = The 3rd Generation Partnership Project	
LED = light-emitting diode	
SIM = subscriber identity module	
TS = technical specification	

### 2.2.2 Dashboard

Table 2-2 lists the dashboard specifications.

USIM = UMTS subscriber identity module

Table 2-2 Dashboard specifications

Item	Description	
SMS	Writing/Sending/Receiving messages	
	Sending/Receiving extra-long messages	
	Group sending	
	Storage: The messages are saved in the hard disk of the PC.	
	Sorting	
	Importing: You can import messages from the SIM/USIM card to a laptop.	
	New message prompt (visual prompt/audio prompt)	
Flow display and statistics (data services)	Current connection:  • Duration  • Send/Receive flow  • Send/Receive rate	
	Traffic statistics: You can view the traffic information of a current day, month, or year.	
Phonebook	Capacity: It depends on the SIM/USIM card capacity or the hard disk space.	



Description	
Messages can be sent from the phonebook.	
Importing/Exporting: Import/Export contacts between the SIM/USIM card and a laptop or a file of supported formats.	
<ul> <li>APN management: Create, delete, edit, import, and export APNs.</li> <li>Setting up network connection.</li> </ul>	
Automatic installation (PNP)	
Network connection settings:  • Automatic network selection and registration  • Manual network selection and registration	
Network status display: signal, operator name, and system mode.	
Selection of network connection types, for example:  • 3G preferred  • GPRS preferred	
PIN management: Activate/Deactivate PIN, PIN lock, change PIN, and unblock PIN by the PUK.	
<ul> <li>Windows 2000 SP4, Windows XP SP2, Windows Vista</li> <li>Mac OS X 10.4 and 10.5 with latest upgrades</li> <li>Your computer's hardware system should meet or exceed the recommended system requirements for the installed version of OS</li> <li>Display resolution: 800 x 600 or above</li> </ul>	

#### Notes:

APN = Access point name

PIN = Personal identification number

PUK = PIN unblocking key



# 3 Services and Applications

### 3.1 Packet Data Service

The E1550 supports the PS domain data service based on HSDPA/UMTS /EDGE/GPRS.

After you connect the E1550 to a PC with a USB interface, the E1550 driver and the client software are installed on the PC automatically. You can configure APN through the E1550 application (or directly use the default settings) and set up a network connection. Then you can send or receive E-mail, access the network through wireless connection, and download files through wireless data channels.

To use the data service, perform the following steps:

- 1. Enter \*99# or \*98# to launch the packet data service.
- In the Choose Connection Type dropdown box, choose a network type, for example: 3G preferred, GPRS preferred.

### 3.2 **SMS**

The E1550 supports message writing/sending/receiving and group sending (up to 20 contacts at a time). You can manage messages through the dashboard, such as sorting the messages by telephone number or time. You can also import/export messages between the SIM/USIM card and a laptop.


### 3.3 Voice Service

The E1550 supports the WCDMA/GSM voice services. By using the dashboard, users can dial numbers and receive calls. The call information is displayed on the dashboard. (By default, this function is not provided. It is provided only when required by customers). Since no earphone/microphone interface is provided on the E1550, connect the headset to the PC when calling with the E1550.



Figure 3-1 shows the voice service interface.

Figure 3-1 Voice service interface



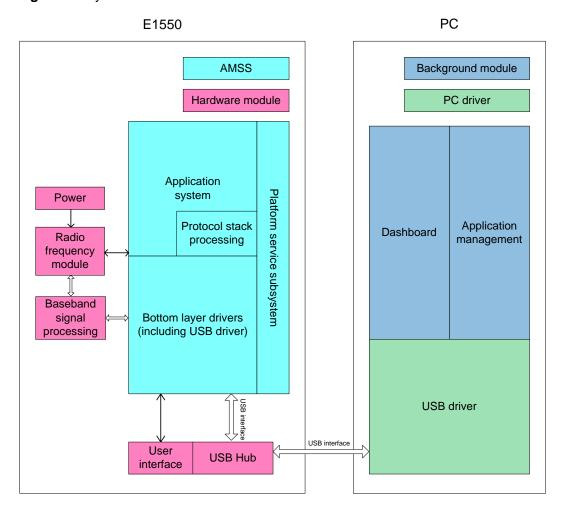


# 4 System Architecture

# 4.1 System Architecture

Figure 4-1 shows the system architecture.

Figure 4-1 System architecture





#### 4.2 Functional Modules

#### **Radio Frequency Module**

It sends/receives radio signals and modulates/demodulates the radio frequency (RF) signals and baseband signals.

#### **Baseband Signal Processing**

It implements the digital processing of HSDPA/WCDMA/EDGE/GPRS/GSM baseband signals, including:

- Modulating/Demodulating WCDMA/HSDPA baseband signals
- Modulating/Demodulating GSM/GPRS/EDGE baseband signals
- Encoding/Decoding WCDMA/HSDPA channels
- Encoding/Decoding GSM/GPRS/EDGE channels

#### **Bottom Layer Driver**

The bottom layer drivers include drivers of the radio frequency (RF) module, FLASH, and all the peripherals such as the SIM card, USB device, NDIS device, and PC voice stream processing. The USB device driver is the bottom layer software at the PC side. It is used to implement functions such as the interaction between the background software and the SIM card, auto-setup, and NDIS driving.

#### **Platform Service Subsystem**

It initializes programs, diagnoses, downloads data and serves as a watchdog.

#### **Protocol Stack System**

It processes the HSDPA/UMTS/EDGE/GPRS/GSM Layer 2 and Layer 3 protocols.

#### **Application System**

It sends laptop commands to the bottom layer protocol for processing and returns the value to the laptop.

Existing applications include the following:

- Call management
- Message management
- CS/PS domain service management

#### **User Interface**

It provides interfaces to connect peripherals. Interfaces are for Micro SD, USB interface, LED and SIM/USIM.

#### **Application Management**

It includes management of the following dashboards:

Testing dashboard



- Maintaining dashboard
- Assembling/manufacturing dashboard

#### **Dashboard**

It enables the PC side to display initiating or answering a call and send/receive messages. It provides the interface for CS/PS domain network accessing and periodically refreshes the interface of the current USB stick status. The interface is provided to the end users.



# 5 Technical Reference

## 5.1 Layer 1 Specifications (Physical)

- Examples of Channel Coding and Multiplexing TR 25.944
- Physical Layer–General Description TS 25.201
- Physical Channels and Mapping of Transport Channels onto Physical Channels (FDD) TS 25.211
- Multiplexing and Channel Coding (FDD) TS 25.212
- Spreading and Modulation (FDD) TS 25.213
- Physical Layer–Procedures (FDD) TS 25.214
- Physical Layer–Measurements (FDD) TS 25.215
- 3GPP HSDPA overall description 25.308
- 3GPP UE radio access capabilities 25.306

# 5.2 Layer 2 Specifications (MAC/RLC)

- MAC Protocol Specification TS 25.321
- RLC Protocol Specification TS 25.322

# 5.3 Layer 3 Specifications (RRC)

- UE Interlayer Procedures in Connected Mode TS 25.303
- UE Procedures in Idle Mode TS 25.304
- RRC Protocol Specification TS 25.331

## 5.4 Layer 3 NAS/Core Network (MM/CM)

- Architectural Requirements for Release 1999 TS 23.121
- NAS Functions Related to Mobile Station (MS) in Idle Mode TS 23.122
- Mobile Radio Interface Signaling Layer 3–General Aspects TS 24.007



- Mobile Radio Interface Layer 3 Specification—Core Network TS 24.008
- PP SMS Support on Mobile Radio Interface TS24.011

## 5.5 GSM Protocol Specifications

- Mobile Radio Interface Layer 3 Specification, Radio Resource Control Protocol TS 04.18
- Mobile Station

  –Base Station System (MS–BSS) interface; Data Link (DL) Layer Specification TS 04.06
- Digital Cellular Telecommunications System (Phase 2+); Multiplexing and Multiple Access on the Radio Path TS 05.02
- Technical Specification Group GERAN; Channel coding TS 05.03
- Digital Cellular Telecommunications System (Phase 2+); Radio Subsystem Link Control TS 05.08
- Digital Cellular Telecommunications System (Phase 2+); Radio Subsystem Synchronization TS 05.10

# 5.6 GPRS Protocol Specifications

- Overall Description of the GPRS Radio Interface; stage 2 TS 3.64
- Mobile Radio Interface Layer 3 Specification TS 04.08
- Mobile Radio Interface Layer 3 Specification: Radio Resource Control Protocol TS 04.18
- General Packet Radio Service (GPRS): Mobile Station (MS)

  –Base Station
  System (BSS) interface; Radio Link Control/Medium Access Control (RLC/MAC)
  protocol TS 04.60
- Mobile Station—Serving GPRS Support Node (MS–SGSN) Logical Link Control (LLC) Layer Specification TS 04.64
- Mobile Station—Serving GPRS Support Node (MS–SGSN); Subnetwork Dependent Convergence Protocol (SNDCP) TS 04.65
- Multiplexing and Multiple Access on the Radio Path TS 05.02
- Channel Coding TS 05.03
- Modulation TS 05.04
- Radio Transmission and Reception TS 05.05
- General Packet Radio Service (GPRS); Stage 1 TS 22.060
- Mobile Execution Environment (MexE) TS 23.057
- General Packet Radio Service (GPRS) Service description; stage 2 TS 23.060

## 5.7 General Specifications

- UE Capability Requirements TR 21.904
- UE Radio Access Capabilities TR 25.926
- Vocabulary TR 25.990



- Radio Interface Protocol Architecture TS 25.301
- Services Provided by the Physical Layer TS 25.302
- Synchronization in UTRAN Stage 2 TS 25.402

# 5.8 Performance/Test Specifications

- UE Radio Transmission and Reception (FDD) TS 25.101
- Common Test Environments for User Equipment (UE) TS 34.108
- Special Conformance Testing Functions TS 34.109
- Terminal Conformance Specification TS 34.121
- User Equipment (UE) Conformance Specification; Part 1: Protocol Conformance TS 34.123-1
- User Equipment (UE) Conformance Specification; Part 2: Protocol Conformance TS 34.123-2

## 5.9 SIM Specifications

- SIM and IC Card Requirements TS 21.111
- 3rd Gen. Partnership Proj Tech. Spec. Group Terminals; SIM App. Toolkit (USAT) TS 31.111



# 6 Packing List

Table 6-1 lists the items contained in the package of the E1550.

Table 6-1 Packing list of the E1550

Item	Quantity	Remarks
HUAWEI E1550 HSDPA USB Stick	1	Standard
HUAWEI E1550 HSDPA USB Stick Quick Start	1	Standard
Lanyard	1	Optional
Micro SD card	1	Optional



# A

# **Acronyms and Abbreviations**

**Numerics** 

3G The Third Generation

3GPP 3rd Generation Partnership Project

Α

AMR Adaptive Multirate Codec

ARPU Average Revenue Per User

С

CS Circuit Switched Domain

D

DL Down Link

Ε

EDGE Enhanced Data Rates for GSM Evolution

EGPRS Enhanced GPRS

G

GPRS General Packet Radio Service

GSM Global System for Mobile Communications

Н

HSDPA High Speed Downlink Packet Access

L

LED Light-emitting Diode

Р

PC/SC Personal computer/Smart card

PIN Personal Identification Number



PS Packet Switched Domain

PUK PIN Unblocking Key

S

SMS Short Message Service

U

USB Universal Serial Bus

USIM UMTS Subscriber Identity Module

UL Up Link

USB Universal Serial Bus

W

WCDMA Wideband Code Division Multiple Access